



CONNECT UNLIMITED.

EVERYTHING IS POSSIBLE.



ATT CONNECT / PRODUCT RANGE

Axle load	Version	Track width	Roller length	Motor position	Model
Cars					
3500 kg	С	2200 mm			C_MBT C 3.5 W220
	С	2500 mm			C_MBT C 3.5 W250
	S	2200 mm			C_MBT S 3.5 W220
4000 kg	С	2200 mm			C_MBT C 4.0 W220
	С	2500 mm			C_MBT C 4.0 W250
	S	2200 mm			C_MBT S 4.0 W220
5000 kg	С	2800 mm			C_MBT C 5.0 W280
	S	2800 mm			C_MBT S 5.0 W280
Vans/Light true	cks				
8000 kg	С	2800 mm			C_MBT C 8.0 W280
13 000 kg	С	2800 mm			C_MBT C 13.0 W280
Trucks					
13 000 kg	S		1000 mm	MS	C_MBT S 13.0 R100 MS
	S		1000 mm	MU	C_MBT S 13.0 R100 MU
15 000 kg	S		1000 mm	MS	C_MBT S 15.0 R100 MS
	S		1000 mm	MU	C_MBT S 15.0 R100 MU
18 000 kg	S		1150 mm	MS	C_MBT S 18.0 R115 MS
	S		1150 mm	MU	C_MBT S 18.0 R115 MU
	S		1150 mm	N	C_MBT S 18.0 R115 MI
	S		1600 mm	MS	C_MBT S 18.0 R160 MS
	S		1600 mm	MU	C_MBT S 18.0 R160 MU
20 000 kg	S		1150 mm	MU	C_MBT S 20.0 R115 MU
	S		1150 mm	N	C_MBT S 20.0 R115 MI
	S		1600 mm	MU	C_MBT S 20.0 R160 MU
Special brake t	esters				
18 000 kg	M	3010 mm			C_MBT M 18.0 W301
18 000 kg	Т	3600 mm			C_MBT T 18.0 W360
		_			
C - "Compact" = one-part roller set			MS - "Side" -	motor positioned at the	ne side of the roller set
S - "Split" = tw M - "Mobile" =	ro-part roller set for mobile on-the-go inspe		MU - "Under"	= motor positioned ur	
T - "Tractor" =	specially for agricultural ve	ehicles			

CONNECT SERIES

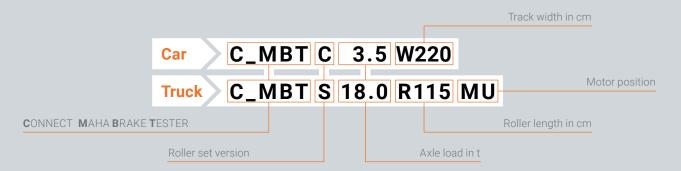
ONLY PROS, NO CONS

- Our ultimate aim when developing the test stand was maximum availability for our customers in terms of fail safety. This guarantees an extremely robust floor assembly in conjunction with components of the highest quality.
- Another unparalleled product advantage is the modular design of the test stand which guarantees the future viability and development of our customers.
- A unique-to-the-industry "end-of-line" test i.e. each function of the test stand is put through its paces before every delivery guaranteeing a high degree of certainty for customers when it comes to start-up and commissioning.
- All options and sensors can be plugged in thanks to plug & play technology, guaranteeing extremely quick and straightforward maintenance.
- Taking into account all these factors, we can safely say that technology and quality have prevailed and that this product has the potential to make our customers very successful.
- Join us on our path towards a digital future CONNECT unlimited. EVERYTHING IS POSSIBLE. We look forward
 to seeing you.



Self-explanatory naming system

Below is an exemplary breakdown for the model name of a brake tester with two-part roller set, an axle load of 18 t, a roller length of 1150 mm and the motor unit arranged below the test stand.



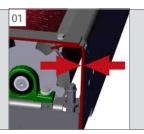
All brake testers with "STOCK" in the product designation (VP) are produced in stock. Therefore a very short delivery time is guaranteed.

10

10 OUT OF 10 REASONS

TO BUY A **CONNECT unlimited**.

A STURDY AND SOLID DESIGN



Robust roller set made from 6 mm sheet steel (car) or 8 mm sheet steel (truck).




Double bearing system and splash-resistant motors (car).



Self-locking NAMUR switches with status LED in metal design.

MODULAR INTERFACE MODULE

IN THE FLOOR ASSEMBLY



Plug & play for all sensors and options thanks to the plug & play technology.



Encased, splash-resistant and almost completely waterproof interface module.



All options for expanding to a test lane or with weighing devices can be easily retrofitted.

SECURE AND DIGITAL DATA TRANSMISSION



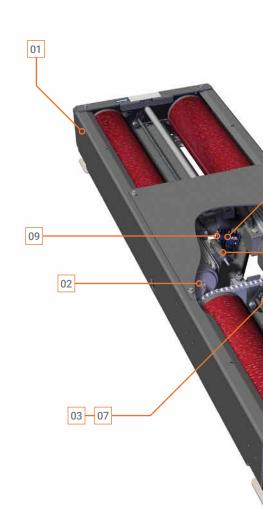
Sensor technology with function diagnostics.

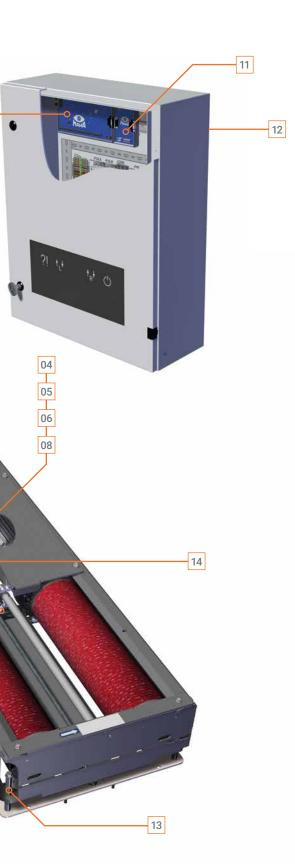


Conversion of measurement values into digital signals via interface module.




Undisrupted CAN bus transmission even over long distances.





MODULAR CABINET SET-UP



Modular set-up of the cabinet with one central module for all versions.

Upgrade any time with plug-in optional modules.



Flexible installation options: on the wall or on universal console (decentrally too).

MULTI-FLEXIBLE DISPLAY POSSIBILITIES "UNLIMITED"



"Bring your own device" (smartphone, tablet, notebook, PC, smart TV...).



Option of wireless connection via WiFi or wired connection via LAN.



Browser-based display (no software or app installation necessary).

SIMPLE START-UP



Continuously adjustable installation height (245-300 mm) of car floor assembly in the foundation or raised installation possible (patent pending).



Easy plug-in connection of the CAN data bus (four wire) and drive motors.




Very easy pairing of display units, wirelessly or connected via network cable.

10 OUT OF 10 REASONS

TO BUY A **CONNECT unlimited**.

SIMPLE MAINTENANCE

AND SERVICE



All sensors are easy to diagnose and can be plugged into the roller set on the interface module.



Personalised access, fault diagnosis and log function via web browser (no software required).



Easy remote maintenance via integrated data interfaces.

SAFE OPERATION



Already meets all current and planned safety standards, for example.



High degree of application safety using independent safety controller.



Best possible tyre-saving thanks to "real" slip monitoring by electronical sensor technology.

OPTIMISED CALIBRATION

AND ADJUSTMENT



User administration with individually configurable access permissions.



Simple user-guided calibration and adjustment via web browser.



Integration of further test lane equipment in the calibration and adjustment menu.

16 — 17 — 19



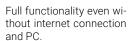


18




INTEGRATED AND EXPANDABLE SOFTWARE AND/OR INTERFACES







Connection to EUROSYS-TEM V8 easily possible.



Two network/data interfaces, e.g. for ASA Livestream, internet link-in, network printers.

(ES IN/OUT, JSON coming soon)

PRODUCT RECOMMENDATION

Should I choose a brake tester with 3.5 t axle load / 3 kW or one with 4.0 t and 4 kW?

This question is relatively easy to answer.

The $3.5\,t$ / $3\,kW$ version is an absolutely full-fledged brake tester, which is particularly suitable for independent workshops, OEM workshops and testing organisations that expect normal testing volumes and primarily test vehicles with an average total weight. The version with $4.0\,t$ / $4\,kW$ motors is the right product for independent workshops, OEM workshops and testing organisations that have a high-frequency vehicle throughput or also test vehicles with a rather above-average total weight.

The main difference between the two versions is the higher torsional rigidity and traversability of the floor assembly as well as the more powerful drive motors, which have a higher stability.

Increasing technology, safety equipment and extras, as well as the

growing trend towards electromobility and large vehicle categories such as SUVs, mean that vehicle weight will continue to rise in the future.

We recommend that you also take this into account when deciding on an investment for the next ten years.

With compliments Your ATT Team

CONNECT TRUCK SPECIFIC FEATURES.





16 — 17 — 19

PRODUCT RECOMMENDATION

Our extensive range of truck brake testers covers all areas of application for our customers worldwide.

The C_MBT with 8 t axle load and a testable track width of 2.8 m represents the entry into commercial vehicle testing technology.

If somewhat higher axle loads and braking are required, the new

C_MBT C 13.0 variant with its compact design is the first choice for moderate vehicle throughput. This test stand is perfectly suited, for example, for municipalities and customers with their own extensive vehicle fleets.

For large and heavy trucks, we recommend the variants that have been highly proven in the field for decades – C_MBT S 13.0/15.0 or 18.0, which have established themselves globally as the quality and technology benchmark. If special vehicles such as low loaders and tractors or vehicles with excess width are also tested, we offer the corresponding special test stands for up to 20 t axle load. Nothing is as constant as change! It is therefore important not only to consider the past and the present, but in equal measure to keep an eye on the future development of one's own company and the vehicle range to be tested. Thus, we will provide you with a test stand optimally tailored to your needs at best value for money.

With compliments Your ATT Team

OPTIONS (EXCERPT)



Roller surface plastic/granulate coated



Universal analog display, model: C_MSA



Wall mount for analog display or LCD simultaneous display unit



External data interface, e.g. for WiFi access point



Pedal force meter, model: C_PFM 1000




Radio remote control, model: C_RECO S

CAR SPECIFIC




Roller set cover, optionally removable or hinged opening outwards



Automatic drive-over/lowering bar



Roller set cover for motorcycle brake testing



Weighing device, static/dynamic



Roller set lift, hydraulic



Electromechanical motor brake



SOFTWARE: EUROSYSTEM V8 CONNECT



C_Tablet-PC Rugged (industry standard)



Roller heating



Automatic license plate recognition



Distance sensor for triggering automatic license plate recognition




Universal console with modular design

TRUCK SPECIFIC



Roller set cover



Pit safety device C_GSQ



Radio pressure converter, hydraulic/pneumatic



Weighing device, static/dynamic

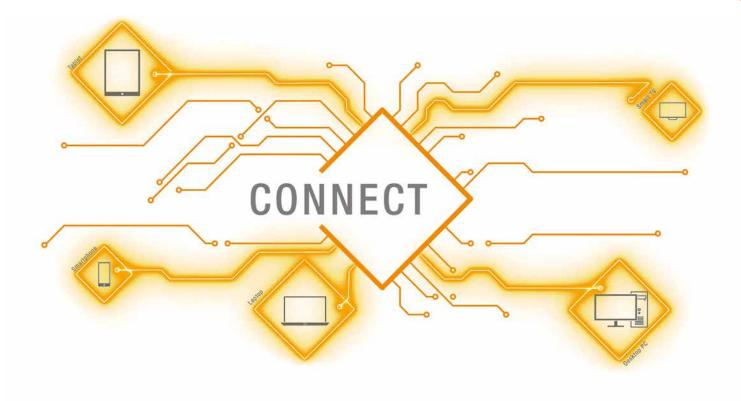


Roller set lift, hydraulic



Pull-down device, hydraulic

BRING YOUR OWN DEVICE



CONNECT – the technology



The modular Universal Console

